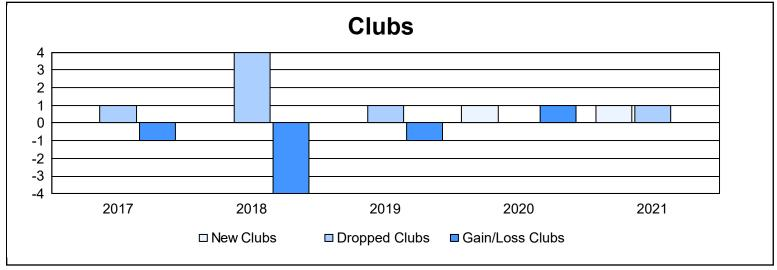
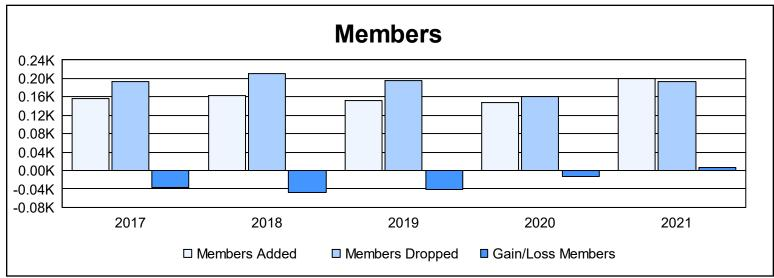
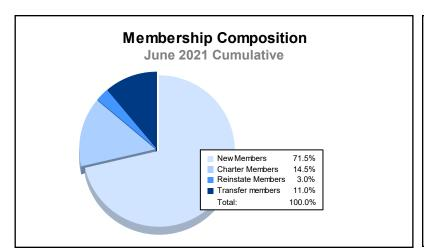
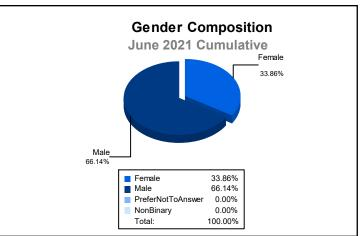
District 201W2 As of June 2021 Cumulative

Year	New Clubs	Dropped Clubs	Gain/ Loss Clubs	New Members	Charter Members	Reinstate Members	Transfer Members	Total Member Added	Total Members Dropped	Gain/ Loss Members
2016-2017	0	1	-1	136	1	6	14	157	193	-36
2017-2018	0	4	-4	128	2	8	25	163	210	-47
2018-2019	0	1	-1	124	2	8	19	153	195	-42
2019-2020	1	0	1	105	26	4	12	147	161	-14
2020-2021	1	1	0	143	29	6	22	200	193	7
Average	0	1	-1	127	12	6	18	164	190	-26









MBR0065 Page 2 of 2 9/7/2021 2:59:45AM